

CROWN POINTE II

610 PROFESSIONAL DR | GAITHERSBURG, MD 20879







PROPERTY OVERVIEW

HIGHLIGHTS:

- Only unit available in the building
- Available in 30 days
- Fully finished office suite suitable for general office or medical use
- Excellent access to I-270 providing opportunity to service both Washington and Frederick markets

AVAILABLE: UNITS 255 & 285: 1,842 SF

BUILDING SIZE: 62,300

STORIES:

CONDO FEES: \$1,228.00

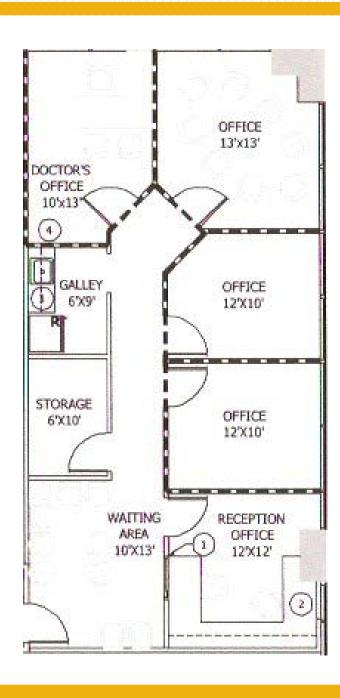
ANNUAL TAXES: \$2,826.23 + \$2,149.55

SALE PRICE: \$400,000



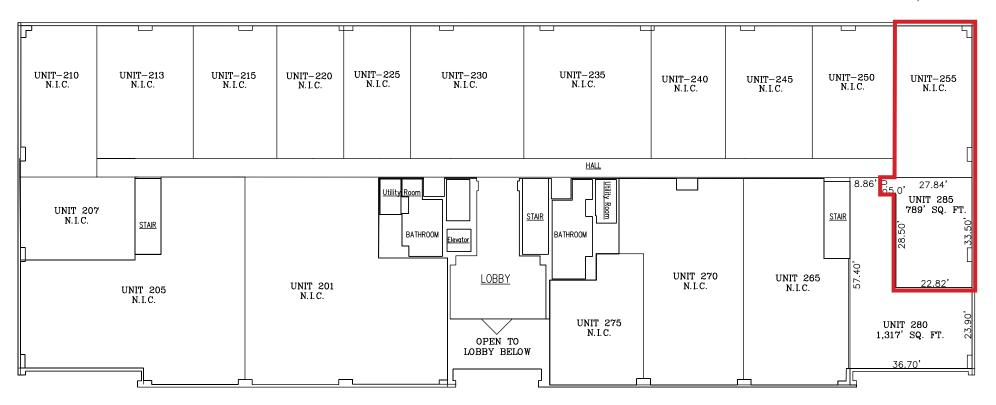


FLOOR PLAN - UNIT 255



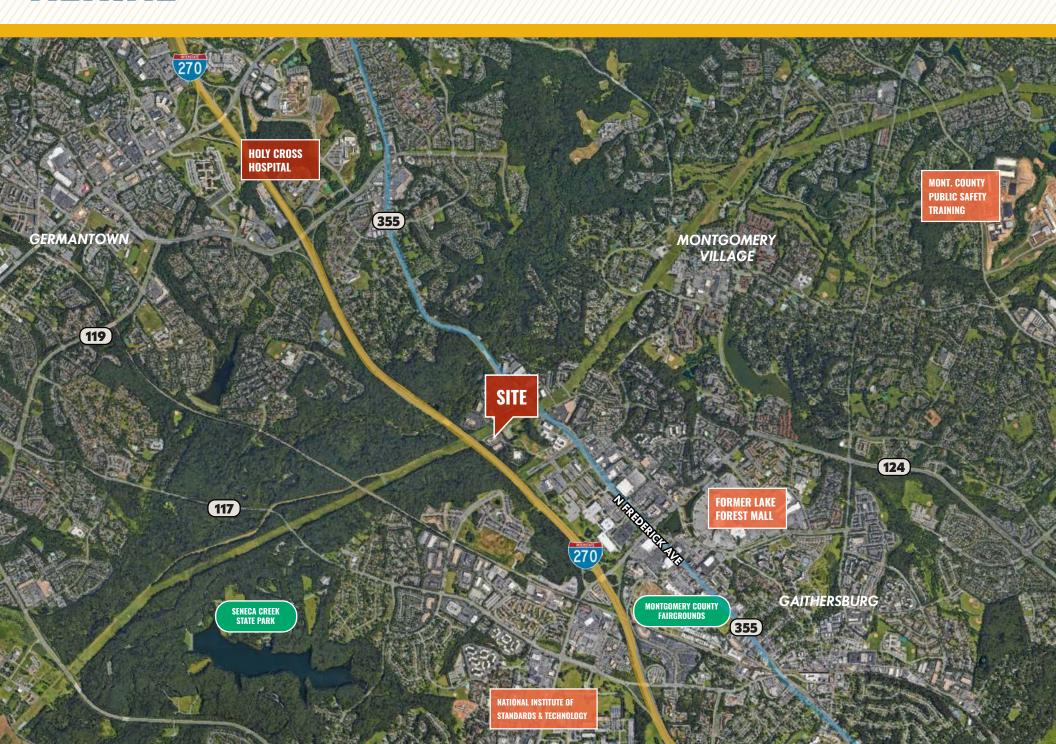
FLOOR PLAN

UNITS 255 & 285: 1,842 SF

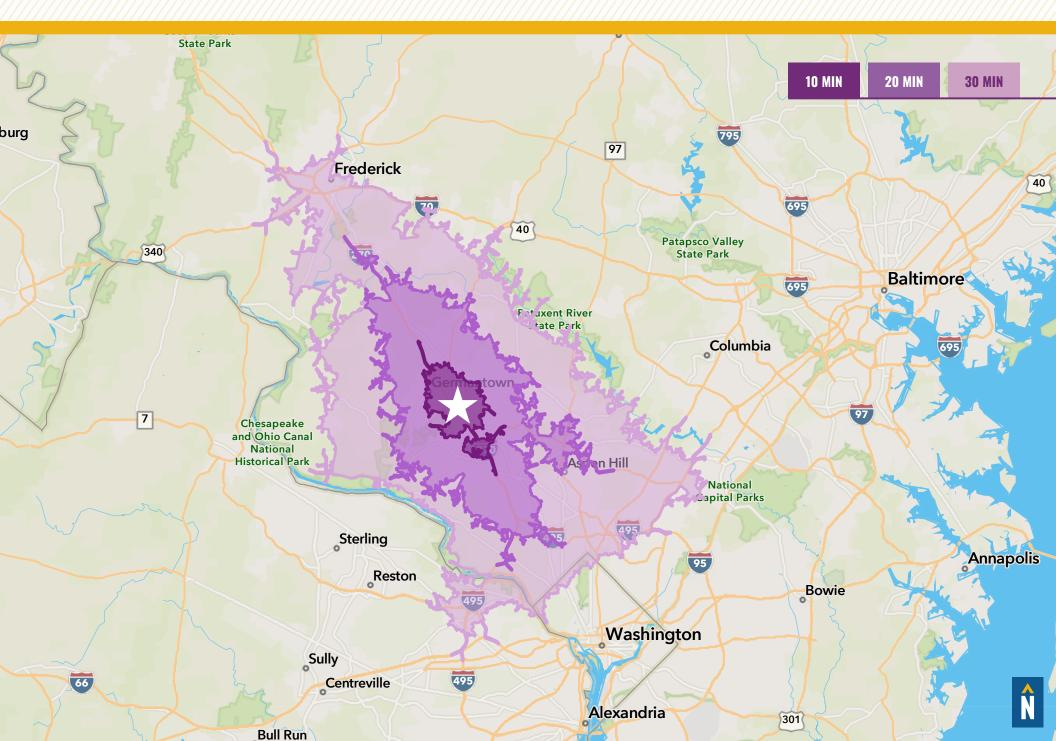


2nd. Floor FLOOR ELEV.=413.17' CEILING ELEV.=422.17'

AERIAL



DRIVE TIMES



FOR MORE INFO CONTACT:



PATRICK SMITH, SIOR VICE PRESIDENT
410.494.4866
PSMITH@mackenziecommercial.com



CHRIS BOLAND
VICE PRESIDENT
410.494.6644
CBOLAND@mackenziecommercial.com



